

## Modular Cooking Range Line thermaline 80 - Water mixing tap with lever, 1 Side - H=800

ITEM #		
MODEL #		
NAME #		
SIS #		
AIA #		



588390 (MAEAHAB3OO)

Water mixing tap with one lever, one-side operated

## **Short Form Specification**

#### Item No.

Water mixing tap with lever for hot and cold water. Unit constructed according to DIN 18860\_2 with 20 mm drop nose top and 70 mm recessed plinth. Internal frame for heavy duty sturdiness in stainless steel. 2 mm top in 1.4301 (AISI 304). Flat surface construction, easily cleanable. THERMODUL connection system enables seamless worktop when units are connected and avoids soil penetrating. IPX5 water resistant certification. Configuration: Freestanding, one-side operated.

#### **Main Features**

- Water mixing unit for hot and cold water.
- IPX5 water resistance certification.
- All major components may be easily accessed from the front.
- THERMODUL connection system creates a seamless work top when units are connected to each other thus avoiding soil penetrating vital components and facilitating the removal of units in case of replacement or service.
- Large stainless steel tap.

### Construction

- 2 mm top in 1.4301 (AISI 304).
- Unit constructed according to DIN 18860\_2 with 20 mm drop nose top and 70 mm recessed plinth.
- Flat surface construction with minimal hidden areas to easily clean all surfaces
- Internal frame for heavy duty sturdiness in stainless steel.

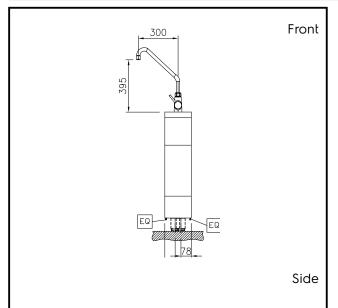
APPROVAL:

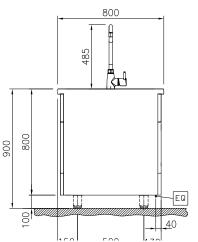




# Modular Cooking Range Line thermaline 80 - Water mixing tap with lever, 1 Side - H=800

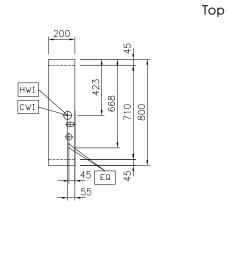
3/4"





CWI1 = Cold Water inlet 1 (cleaning)

HWI = Hot water inlet



### Water:

Inlet water line size:

588390 (MAEAHAB3OO) 3/4"

Incoming Cold/hot Water line size:

**Key Information:** 

External dimensions, Width: 200 mm
External dimensions, Depth: 800 mm
External dimensions, Height: 800 mm
Net weight: 25 kg





# Modular Cooking Range Line thermaline 80 - Water mixing tap with lever, 1 Side - H=800

		01	D) 10 017 / / 0	
Optional Accessories	5) 10 010 500	Stainless steel dividing panel, 800x800mm, (it should only be used	PNC 913669	
Connecting rail kit, 800mm	PNC 912500	between Electrolux Professional thermaline Modular 80 and		
<ul> <li>Stainless steel side panel, 800x800mm, freestanding</li> </ul>	PNC 912508	thermaline C80)	DNIC 017405	
<ul> <li>Portioning shelf, 200mm width</li> </ul>	PNC 912520	<ul> <li>Stainless steel side panel, 800x800mm, flush-filting (it should</li> </ul>	PNC 913685	
<ul> <li>Portioning shelf, 200mm width</li> </ul>	PNC 912550	only be used against the wall,		
<ul> <li>Folding shelf, 300x800mm</li> </ul>	PNC 912577	against a niche and in between		
<ul> <li>Folding shelf, 400x800mm</li> </ul>	PNC 912578	Electrolux Professional thermaline		
• Fixed side shelf, 200x800mm	PNC 912583	and ProThermetic appliances and		
<ul> <li>Fixed side shelf, 300x800mm</li> </ul>	PNC 912584	external appliances - provided that these have at least the same		
• Fixed side shelf, 400x800mm	PNC 912585	dimensions)		
Stainless steel plinth,	PNC 912819	·		
freestanding, 200mm width				
<ul> <li>Connecting rail kit: modular 80 (on the left) to ProThermetic tilting (on the right), ProThermetic stationary (on the left) to ProThermetic (on the right)</li> </ul>	PNC 912971			
Connecting rail kit: modular 80	PNC 912972			
(on the right) to ProThermetic tilting (on the left), ProThermetic stationary (on the right) to ProThermetic (on the left)				
<ul> <li>Endrail kit, flush-fitting, left</li> </ul>	PNC 913109			
<ul> <li>Endrail kit, flush-fitting, right</li> </ul>	PNC 913110			
• Endrail kit (12.5mm) for thermaline 80 units, left				
• Endrail kit (12.5mm) for thermaline 80 units, right	PNC 913201			
<ul> <li>Stainless steel side panel, left, h=800</li> </ul>	PNC 913216			
<ul> <li>Stainless steel side panel, right, h=800</li> </ul>				
<ul> <li>T-connection rail for back-to- back installations without backsplash</li> </ul>	PNC 913227			
<ul> <li>Insert profile D=800mm</li> </ul>	PNC 913230			
• Endrail kit, (12.5mm), for back-to- back installation, left	PNC 913249			
<ul> <li>Endrail kit, (12.5mm), for back-to- back installation, right</li> </ul>	PNC 913250			
<ul> <li>Endrail kit, flush-fitting, for back- to-back installation, left</li> </ul>	PNC 913253			
<ul> <li>Endrail kit, flush-fitting, for back- to-back installation, right</li> </ul>	PNC 913254			
<ul> <li>Side reinforced panel only in combination with side shelf, for freestanding units</li> </ul>	PNC 913257			
<ul> <li>Side reinforced panel only in combination with side shelf, for back-to-back installations, left</li> </ul>	PNC 913273			
<ul> <li>Side reinforced panel only in combination with side shelf, for back-to-back installation, right</li> </ul>	PNC 913274			

